SUP303













Specifications and information are subject to change without notice. Up-to-date address information is available on our website.

web: www.smar.com/contactus.asp

AVOIDING ELECTROSTATIC DISCHARGES



ATTENTION

Electrostatic discharges may damage semiconductor electronic components in printed circuit boards. They usually occur when touching components or connector pins from modules and racks, without wearing the appropriate equipment to prevent discharges. It is recommended to take the following precautions:

- ✓ Before handling modules and racks, remove the electrostatic charge from your body by wearing a proper wristband or touching grounded devices;
- ✓ Avoid touching electronic components or connector pins from racks and modules.

SUP303 - PROFIBUS-DP TRANSIENT SUPPRESSOR AND ANTI-SURGE

Description

The SUP303 has advanced technology for protection in three stages. Its advanced components work in peaks of high voltage and short duration, high current, high voltage, low impedance with fast response and effective protection against ESD and EMI. The SUP303 circuits were developed to provide effective and coordinate protection in reaction to a transitory at the Profibus-DP port. The primary stage protects from the exposition to an excess of transitory voltage, at a lower level. When the current transient exceeds the trigger limit, the second stage responds in microseconds, thus limiting the current. The third stage keeps the voltage within the Profibus-DP drive limits.



Figure 1 – SUP303

Main features

- The SUP303 is a protective device against transients and surges in Profibus-DP networks.
- Easy to install on DIN trail, it can be connected on every network segment or node. It guarantees the integrity of Profibus signals against lightning, transients or voltage peaks;
- Whenever the effective distance is longer than 50m on the horizontal or 10m on the vertical between two grounded points, the use of SUP303 is recommended at both points;
- In networks with high susceptibility to noises the SUP303 is recommended;
- Works at 9.6 kbits/s to 12 Mbits/s;
- Increases the Profibus network operational safety;
- Increases Profibus network availability;
- Can be used with Modbus 485.

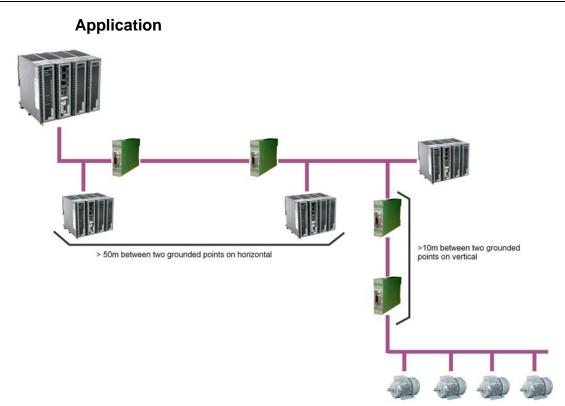


Figure 2 – Example of SUP303 application – effective distance

Ordering Code

SUP303 - Profibus-DP transient suppressor and anti-surge

Installation

The SUP303 can be easily mounted with a snap-on connection on DIN trail. In the case of the 35mm DIN rail, use an adequate screwdriver to prevent damage to the mechanic parts. Follow the next steps:

- 1. First, lean the SUP303 upper part on the mounting panel, above the DIN rail.
- 2. Slide SUP303 until it touches the DIN rail and press its lower part, rotating it until hearing a click.
- 3. To remove SUP303 apply a force opposite to the fixation, forcing it upward and pull it outside.
- 4. Check if it is not loose. If affirmative, the rail may not be standard.



Figure 3 – SUP303 installed on DIN rail




Figure 4 – SUP303 installed on DIN rail – direct connection using Profibus connector

Connection scheme

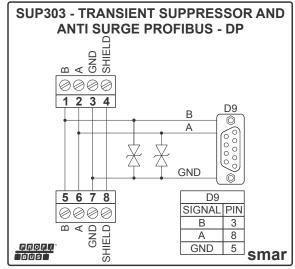


Figure 5 – SUP303 connection scheme

Technical Specifications

FUNCTION SPECIFICATIONS		
Communication	All variants of PROFIBUS RS-485: (DP, DP-V1, DP-V2,	
	PROFIdrive, MPI, etc.)	
Standard	Compliant with PROFIBUS EN50170 standard	
	IEC61000-4-2 (ESD)	
	IEC61000-4-4 (EFT)	
	IEC61000-4-5 (Surge)	
Communication rates (kbps)	9.6; 19.2; 45.45; 93.75; 187.5; 500; 1500; 3000; 6000 and	
	12000 (see note 1)	
Typical Capacitance	0,5 nF	
Cable	Type A – compliant with EN50170	
Protection Degree	IP-20 (DIN EN 60529 VDE 0470)	
Wiring	Cable up to 2.5mm ² with connectors fixed with screws	

Note 1: The amount of SUP303 to be connected in the line depends on the capacitance network

	PROTECTION	
Protection Levels	Transient	Protection Level
	ESD (IEC61000-4-2)	Level 4 – 8kV (contact)/ 15kV (air)
	Surge (IEC61000-4-5)	Class 3 – 25 A
	EFT (IEC61000-4-4)	Level 3 – 1 kV
	Power Cross	28 Vrms & 120Vrms
Work Direction	Line-Line and Line-Ground	
Time to block	≤ 500 ns	

ESD: Electrostatic discharge; EFT; Electrical Fast Transient; Power Cross – via AC Power Supply

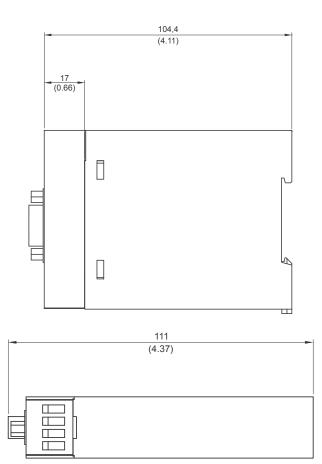
ENVIRONMENT CONDITIONS	
Operation temperature	0 to 60 °C
Humidity	Up to 90%
DIMENSIONS AND WEIGHT	

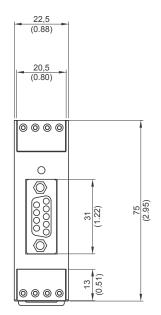
DIMENSIONS AND WEIGHT		
Dimensions	75.0 x 22.5 x 104.4 (Height x Width x Depth)	
Weight	90 g	

MOUNTING	
Support	DIN35 rail (DIN EN 60715 TH35)

Dimensional drawings

The dimensions are in millimeters and in brackets for inches.





Appendix

c m o r	SRF – SERVICE REQUEST FORM
smar	SUP303 – Profibus-DP transient suppressor and anti-surge
	GENERAL DATA
Model: SUP303	}
Serial Number:	
TAG:	
	PROCESS DATA
Interference types Notes	o interference () Temperature () Vibration () Others:
Ambient Temperature: Fro	om°C up to°C. Profibus-DP communication rate:(kbits/s)
	FAILURE DESCRIPTON
	SERVICE SUGGESTION
Adjustment()	Cleaning () Preventive Maintenance () Upgrade ()
Other:	
	USER INFORMATION
Contact:	
Title:	
Section:	
Phone:	Extension:
E-mail:	Date://
	repair, please contact your representative. Iress and contacts can be found on www.smar.com/contactus.asp